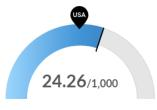
#### Asheville Area

## **Crime Estimates**

#### **Buncombe County**

# 3.79/1,000 Violent Crime

Buncombe County, NC has 3.79 violent crimes per 1,000 people. The national rate is 3.6 per 1,000 people.



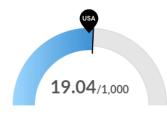
**Property Crime** 

Buncombe County, NC has 24.26 property crimes per 1,000 people. The national rate is 18.22 per 1,000 people.

## 2.11/1,000

Violent Crime

Haywood County, NC has 2.11 violent crimes per 1,000 people. The national rate is 3.6 per 1,000 people.



**Property Crime** 

Haywood County, NC has 19.04 property crimes per 1,000 people. The national rate is 18.22 per 1,000 people.

## **Henderson County**



Violent Crime

Henderson County, NC has 1.31 violent crimes per 1,000 people. The national rate is 3.6 per 1,000 people.



**Property Crime** 

Henderson County, NC has 13.3 property crimes per 1,000 people. The national rate is 18.22 per 1,000 people.

## **Madison County**

**United States** 

**Haywood County** 



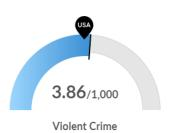
Madison County, NC has 0.46 violent crimes per 1,000 people. The national rate is 3.6 per 1,000 people.



Property Crime

Madison County, NC has 5.51 property crimes per 1,000 people. The national rate is 18.22 per 1,000 people.

#### **North Carolina**



North Carolina has 3.86 violent crimes per 1,000 people. The national rate is 3.6 per 1,000 people.



North Carolina has 19.73 property crimes per 1,000 people. The national

rate is 18.22 per 1,000 people.

3.6/1,000
Violent Crime

The United States has 3.6 violent crimes per 1,000 people.



Property Crime

The United States has 18.22 property crimes per 1,000 people.

#### Source: Lightcast

For more information contact your local agency
Please click the <u>link</u> to learn more
Updated: October 2024

#### Supported by:



Compiled by:

RIVERBIRD RESEARCH
A DIVISION OF THE ASHEVILLE AREA CHAMBER OF COMMERCE

